

- LIFT HEIGHTS 57 167 FEET
- LIFT CAPACITIES 8,800 28,600 LBS.
- MANY MACHINES IN ONE
 - TELESCOPIC FORKLIFT
 - ROUGH TERRAIN CRANE
 - AERIAL WORK PLATFORM







LIFT CAPACITY 8,800 to 28,600 lbs. BEST LOAD CHARTS AVAILABLE



LIFTING **HEIGHTS** 57-167 feet



MAXIMUM REACH 113 feet




3-MACHINES IN ONE TELESCOPIC FORKLIFT **ROUGH TERRAIN CRANE WORK PLATFORM**



.98 - 1.2 feet **GROUND CLEARANCE**





UNIQUE CAB **DESIGN**









100% air filtration





Air conditioning/Heating



Mug-holder

- Registered Design resulting in Industry Leading Productivity
- Unrivaled Visibility
- Ability to see the load from bottom to top
- Large upper windshield
- Enhanced Comfort (Standard A/C, Heat & Filter System)
- Fits all Body Sizes Comfortably
- Mechanical Suspension Seating
- Moveable Steering Column
- ROPS / FOPS Safety Certification
- Dual Joysticks with 4-function Simultaneous Controls
- Boom Tip and Rear Cameras with Voice and Cab Mounted Split Screen Monitor
- Mug-holder



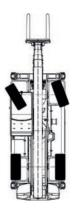


- Standard Remote & Platform in One
- Remote control of hydraulic movements
- Controls work platform
- Electronic joystick
- Special Platform & Remote Control
- Drive the machine using the remote
- Additional control of outriggers & machine movement

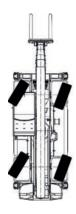


SUPERIOR CONFINED SPACE PERFORMANCE

- Ease of use in narrow areas
- Proportional outrigger monitors for industry leading machine capacity when not fully extended
- 3 Types of Steering
- Front
- All Wheel
- Crab







MAGNI COMBI TOUCH SYSTEM



- User Friendly
- Full Color Touch Display Panel
- Ultimate Safety



DRIVING PAGE

- Provides data about the transmission.
- Make steering selection
- Front axle
- Crab
- 4-wheel.



STABILIZATION PAGE

- Dynamic independent stabilizer control (from 0 - 100%) ensures machine will always have the best load chart possible.
- · Auto leveling.



LOAD CHART PAGE

- · LMI meets crane regulations.
- Dynamic load chart allows operator to see the load center on the chart.
- Warns operator of overload and over hoist conditions.



COMMAND PAGE

- Full HVAC controls.
- Lighting controls.
- Cabin to remote control synchronization.



CUSTOMIZATION PAGE

- · Create safe zones by setting limits for turret rotation & working height.
- Adjust hydraulic speeds to allow for better execution of dangerous, precise or repetitive maneuvers.
- Customized operator settings - up to 4 stored profiles.



ATTACHMENTS PROVIDE ULTIMATE FUNCTIONALITY

FORKS

- Construction Carriages 48", 60", 72" Forks 48", 60", 72", 84"
- Rotating 360°

WINCHES



- 1,950 lbs.
- 5,950 lbs.
- 7,700 lbs.
- 11,000 lbs.
- 13,200 lbs.
- 17,600 lbs.
- 28,600 lbs.

JIB WITH WINCH



- 1,760 lbs.
- 1,950 lbs.
- 3,300 lbs.
- 4,400 lbs.
- 6,600 lbs.

WORK PLATFORMS



- Capacities up to 2.200 lbs.
- Rotating Extendable 8' to 23'
- With Jib Winch
- Telescoping Pivoting
- Telescoping Pivoting Over/ Under
- Roof
- Tunnel

JIB WITH HOOK & TELESCOPIC JIB



- Fixed 9' (4,400 lbs.)
- Telescopic 6' (5,500 lbs.) to 9' (3,300 lbs.)

STATIC HOOK



- 11,000 lbs.
- 13,200 lbs.
- 17,600 lbs.
- 28,600 lbs.

SPECIALTY ATTACHMENTS



- Glass Installation
- Tree Cutting
- Horizontal Drill

RADIO REMOTE CONTROLS



• Remote & Platform in One



BUCKETS

 Loose Material



 Continuous Rotating Fork



Enhanced
Remote includes
Hydraulic,
Outriggers
and Machine
Movement



Demolition

THIS IS WHAT MAGNI USERS HAVE TO SAY...



"I like this machine! Sophisticated, but easy to operate, fast and reliable, no wasting time with this machine. It takes a minute to switch from being a crane, back to a forklift. I wish these machines were around years ago." – Machine Operator

"Hands down, one of the best purchases I ever made for our company. Everything I was told about the machine is true." – **Construction Company Purchasing Manager**

"After all the research, demonstrations, and shopping for the best rotating telehandler, Magni hands down was the best choice and greatest value for our money." – **Construction Company Owner**

MAGNI AT A GLANCE



		MAXIMUM LIFTING HEIGHT	FORWARD REACH	MAXIMUM LIFTING CAPACITY	CAPACITY AT MAX. HEIGHT	MACHINE WEIGHT
		feet / inches	feet / inches	lbs.	lbs.	lbs.
Pivoting Stabilizer	4.18	58	47	8,800	6,600	31,750
	5.18	57 / 2	46 / 9	11,000	6,620	33,920
	5.21	67 / 3	57 / 1	11,000	5,500	35,050
	5.23	74	62	11,000	4,400	36,155
	5.25	82	62 / 3	11,000	4,400	36,595
Telescopic / Scissor Type Stabilizers	6.21	68 / 3	57 / 4	13,200	7,700	38,800
	6.23	76 / 4	64 / 6	13,200	6,600	39,685
	6.25	82	69 / 10	13,200	4,850	39,680
	6.30	97 / 9	85 / 4	13,200	5,500	48,060
	6.35	114 / 6	88 / 6	13,200	6,600	52,910
	6.39	127 / 7	88 / 7	13,200	5,000	52,910
	6.46	150	105	13,200	5,500	67,460
	6.51	167 / 4	113 / 2	13,200	4,400	80,240
	7.26	84 / 3	72 / 2	15,500	7,050	45,635
	8.25	81 / 8	69 / 2	17,500	11,600	52,910
	13.26	85 / 11	69 / 10	28,600	17,600	67,460

MEMBERSHIPS





AWARDS



Winner 2016, 2017, 2019 Product Innovation Telehandlers







Winner 2016, 2017, 2018, 2019 Innovative Lifting Equipment -Material Handlers





CONSTRUCTION



CONCRETE CONSTRUCTION



CONCRETE CONSTRUCTION



MASONRY



FRAMING



STEEL ERECTION



FRAMING



STEEL ERECTION BRIDGE WORK



INDUSTRY



GLASS INSTALLATION








CONSTRUCTION





CONSTRUCTION



MAINTENANCE & RESTORATION



FEATURED PROJECTS

FEATURED PROJECTS



Magni Telescopic Handlers Srl

Via Magellano, 22 – 41013 Castelfranco Emilia (MO) Tel. +39 059 8630811- Fax +39 059 8638012 commerciale@magnith.com - www.magnith.com



U.S. Headquarters 616 West 1st Avenue Roselle, NJ 07203

sales@MagniAmerica.com (908) 280-8889

Toll Free: (833) MagniUS (833) 624-6487

www.magnith.com